



2015 | LED LIGHTING CATALOG



SIGNAL-STAT LED LIGHTING

The Signal-Stat line of LED Lighting Products has been engineered to offer high quality LED lighting technology, while using full pattern optics popular among owner-operators. With clear-lens, red and amber lighting products, the Signal-Stat LED line presents a clean, streamlined appearance. This complete line of LED lamps offers solutions for a growing number of heavy-duty lighting applications. From stop, turn and tail lighting to back-up lamps, the line is able to retrofit virtually all existing trailers, through the use of standard industry plug connections. All Signal-Stat LED lamps are tested for performance, providing operators and smaller fleets superior quality lighting products made to the highest American standards.

FEATURES & BENEFITS INCLUDE:

- Standard two-year limited warranty
- Universal connections for easy retrofit
- Extremely resistant to shock and vibration
- Encapsulated electronics prevent damage from shock and vibration
- Less current draw than incandescent lights
- Unique diode LED arrays display a full pattern light output design



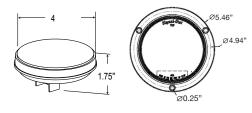
- Ideal for light utility, construction, agriculture, airport and tow trucks, state and highway departments
- Polycarbonate lens & housing
- Blunt-cut wire

		Part	Description	Light Source	Volts	Amps	Lumens
		8150	Spot, clear, round lamp, 4.53" round	LED (8 diodes)	9 - 36	1.250 A @ 12 V / 0.650 A @ 24 V	540
		8155	Spot, clear, rectangular lamp, 3.94" x 4.33"	LED (8 diodes)	9 - 36	1.250 A @ 12 V / 0.650 A @ 24 V	500
		8160	Spot, clear, rectangular lamp, 3.94" x 4.33"	LED (10 diodes)	9 - 36	1.250 A @ 12 V / 0.550 A @ 24 V	750
		8170	Flood, clear, rectangular lamp, 4.5" x 4.9"	LED (9 diodes)	12 - 36	1.764 A @ 12 V / 1.001 A @ 24 V	950
	NEW	8140	Flood, clear, round lamp, 3.03" round	LED (4 diodes)	9 - 36	1.0 A @ 12 V / 0.05 A @ 24 V	700
	NEW	8180	Flood, clear, square lamp, 3.5" x 3.5"	LED (8 diodes)	9 - 36	2.0 A @ 12 V / 1.0 A @ 24 V	1400
NEW		8192	Flood, clear, square lamp, 3.5" x 3.5"	LED (5 diodes)	10 - 30	1.25 A @ 12 V / 0.15 A @ 24 V	1200
	NEW	8193	Flood, clear, oval lamp, 5.5" x 3.75"	LED (8 diodes)	10 - 30	2.0 A @ 12 V / 0.8 A @ 24 V	1920
		80220	Par 36 auxiliary lamp, clear, round lamp, 4.46"	LED (8 diodes)	9 - 36	1.150 A @ 12 V / 0.550 A @ 24 V	500

NEW NEW NEW

NEW NEW NEW





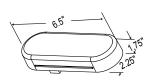
Part	Description	Light Source	Material	Amps
4050	Lamp, red	LED (24 diodes)	PC lens & housing	Major 0.410 / Minor 0.070
4050A	Lamp, yellow	LED (24 diodes)	PC lens & housing	Major 0.410 / Minor 0.070
4051	Clear-lens lamp, red	LED (24 diodes)	PC lens & housing	Major 0.160 / Minor 0.020
4051A	Clear-lens lamp, yellow	LED (24 diodes)	PC lens & housing	Major 0.410 / Minor 0.070
4058	Lamp, red	LED (10 diodes)	ABS housing & acrylic lens	Major 0.13 / Minor 0.025
4058A	Lamp, yellow	LED (10 diodes)	ABS housing & acrylic lens	Major 0.13 / Minor 0.025
4053	Integral flange, lamp, red	LED (24 diodes)	PC lens & housing	Major 0.145 / Minor 0.011
4053A	Integral flange, lamp, yellow	LED (24 diodes)	PC lens & housing	Major 0.290 / Minor 0.05

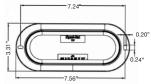
- 12 V
- Standard PL-3 connection
- Recommended accessories include 40700 grommet, 94993 plug

Stop/Turn/Tail, Front/Park/Turn & Clearance/Marker

6" Oval, 10 & 24 Diode Pattern





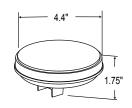


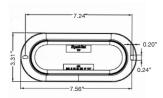
Part	Description	Light Source	Material	Amps
6050	Lamp, red	LED (24 diodes)	PC lens & housing	Major 0.410 / Minor 0.070
6050A	Lamp, yellow	LED (24 diodes)	PC lens & housing	Major 0.410 / Minor 0.070
6051	Clear-lens lamp, red	LED (24 diodes)	PC lens & housing	Major 0.300 / Minor 0.025
6051A	Clear-lens lamp, yellow	LED (24 diodes)	PC lens & housing	Major 0.410 / Minor 0.070
6058	Lamp, red	LED (10 diodes)	ABS housing & acrylic lens	Major 0.172 / Minor 0.02
6058A	Lamp, yellow	LED (10 diodes)	ABS housing & acrylic lens	Major 0.172 / Minor 0.02
6053	Integral flange, lamp, red	LED (24 diodes)	PC lens & housing	Major 0.286 / Minor 0.025
6053A	Integral flange, lamp, yellow	LED (24 diodes)	PC lens & housing	Major 0.26 / Minor 0.035

- 12 V
- Standard PL-3 connection
- Recommended accessories include 60700 grommet, 94993 plug

Back-Up 4" Round & 6" Oval, 24 Diode Pattern







Part	Description	Amps	Recommended Accessories
4060C	Clear, round	0.145	40700 grommet,94992 plug
6060C	Clear, oval	0.249	60700 grommet,94992 plug
4063C	Clear, round, integral flange	0.160	94992 plug
6063C	Clear, oval, integral flange	0.160	94992 plug

- Polycarbonate lens & housing
- Light source LED (24 diodes)
- 12 V
- Standard PL-2 connection



- Acrylic lens & polycarbonate housing
- 12 V
- Standard PL-3 connection
- Recommended accessories include 45700 grommet, 94993 plug

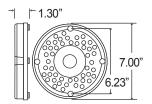
Part	Description	Light Source	Amps
4550	Clear, round	LED (24 diodes)	Major 0.1 - Minor 0.02
4550A	Clear, oval	LED (24 diodes)	Major 0.249 - Minor 0.032
4558	Lamp, red	LED (10 diodes)	Major 0.29 / Minor 0.26
4558A	Lamp, yellow	LED (10 diodes)	Major 0.29 / Minor 0.26

Stop/Turn/Tail & Rear Turn

7" Sealed, 47 Diode Pattern

NEW

NEW

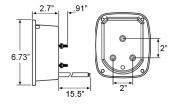




- Acrylic lens, ABS housing
- Light source LED (47 diodes)
- 12 V
- Blunt-cut wire

Part	Description	Amps
91244R	Red	Major 0.700 / Minor 0.040
91243Y	Yellow	0.800
91242R	Red, w/reflex	Major 0.700 / Minor 0.040
91241Y	Yellow, w/reflex	0.800

Multi-Function Stop/Turn/Tail Lamp



- Acrylic lens & polycarbonate housing
- Light source LED
 - 16 Diodes, red, S/T/T
 - 18 Diodes, white, back-up
 - 4 Diodes, white, license lamp
 - 1 diode clearance/marker lam
- 12 V
- Major 0.140 A Stop / 0.160 Back-up Minor 0.070
- Blunt-cut wire

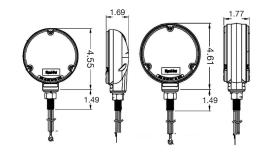


5070 Shown

Part	Description
5070	Roadside w/license
5071	Curbside







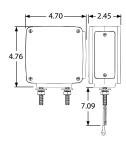
Part	Description	Amps
2751	Red, lamp	Major 0.34 / Minor 0.023
2751A	Yellow, lamp	Major 0.45 / Minor 0.035
2750	Red/yellow double faced lamp	Major 1.10 / Minor 0.075

- Chrome plated housing & polycarbonate lens
- Designed at 12 V
- Blunt-cut wire / wire w/ring terminal (ground)

Double Face Pedestal Lamps Square Sealed, 24/24 Diode Pattern



Part	Description
2758	Red/yellow lamp, curbside
2759	Red/yellow lamp, roadside

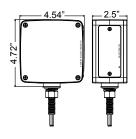


- Chrome plated housing & polycarbonate lens
- Light source LED (24 diodes)
- Designed at 12 V
- Major 0.53 A / Minor 0.073 A
- Blunt-cut wire / wire w/ring terminal (ground)

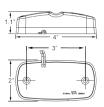
Double Face Pedestal Lamps Square Sealed, 18/18 & 24/24 Diode Pattern



Part	Description	Light Source	Amps
2752	Yellow, yellow lamp	LED (18 diodes)	0.064
2753	Red/yellow lamp, roadside	LED (24 diodes)	Major 0.53 / Minor 0.073
2756	Red/yellow lamp, curbside	LED (24 diodes)	Major 0.53 / Minor 0.073



- Chrome plated housing & polycarbonate lens
- 12 V
- Blunt-cut wire



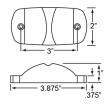
- Polycarbonate lens & housing
- Light source LED (16 diodes)
- 12 V
- 0.110 A
- Blunt-cut wire
- Replacement parts 99238R red lens, 99238Y yellow lens, 99238C clear lens



Part	Description
2660	Red, lamp
2660A	Yellow, lamp
2661	Red w/clear lens
2661A	Yellow w/clear lens

Marker & Clearance

14 Diode Pattern



- Polycarbonate lens & housing
- Light source LED (14 diodes)
- 12 V
- 0.115 A
- Blunt-cut wire



Part	Description
2674	Red
2674A	Yellow

Reflex Clearance Side Marker Kit

2-12 Diode Pattern



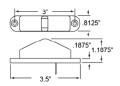
- Polycarbonate lens & housing
- Light source LED (2 or 12 diode pattern)
- 12 V
- 0.068 A
- Blunt-cut wire / wire w/ring terminal (ground)
- Kit includes lamp and chrome bezel



Part	Description	
2672A Yellow, reflectorized		
2673	Red kit	
2673A	Yellow kit	

Marker & Clearance

Slimline Lamps 6 Diode Pattern



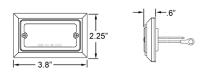
- Polycarbonate lens & housing
- Light source LED (6 diodes)
- 12 V
- 0.062 A
- Blunt-cut wire / wire w/ring terminal (ground)
- Mounting pad included



Part		Description
	2670	Red
	2670A	Yellow



Part	Description
2675 Red	
2675A	Yellow



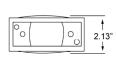
- Chrome plated ABS housing & acrylic lens
- Light source LED (2 diodes)
- 12 V
- 0.068 A
- Blunt-cut wire / wire w/ring terminal (ground)
- Mounting gasket included
- Replacement parts 9775 red lens, 9775A yellow lens

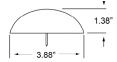
Marker & Clearance

w/ Chrome Bezel 6 or 4 Diode Pattern



Part	Description
2671	Red
2671A	Yellow





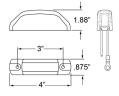
- Steel housing & acrylic lens
- Light source LED (6 or 4 diodes)
- 12 V
- 0.113 A
- Blunt-cut wire / wire w/ring terminal (ground)
- Mounting pad included

Marker & Clearance

6 Diode Pattern



Part	Description	
3550	Red	
3550A	0A Yellow	



- Polycarbonate lens & housing
- Light source LED (6 diodes)
- 12 V
- 0.05 A
- Blunt-cut wire / wire w/ring terminal (ground)
- Mounts on standard 3" holes

Marker & Clearance

2-3 Diode Pattern





<u></u> ∑'8,	─	
A		9,
		12

 Part
 Description

 1560
 Red

 1560A
 Yellow

 1561
 Red w/clear lens

 1561A
 Yellow w/clear lens

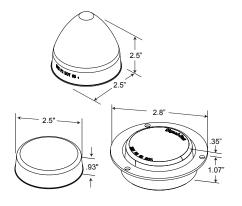
- Polycarbonate lens & housing
- Light source LED (2-3 diodes)
- 12 V
- 0.065 A
- Standard PL-10 connection
- Recommended accessories include 15700 grommet, 94964 plug

2015

- Polycarbonate lens & housing
- 12\
- Standard PL-10 connection
- Recommended accessories include 10700 grommet, 94902 plug

	Part	Description	Light Source	Amps
	1050	Red	LED (13 diodes)	0.11
	1050A	Yellow	LED (13 diodes)	0.11
	1051	Red w/clear lens	LED (13 diodes)	0.11
	1051A	Yellow w/clear lens	LED (13 diodes)	0.11
	1052	Red, reflex	LED (4 diodes)	0.065
	1052A	Yellow, reflex	LED (4 diodes)	0.065
NEW	1053	Red, integral flange	LED (13 diodes)	0.095
NEW	1053A	Yellow, integral flange	LED (13 diodes)	0.13
	1070	Red, w/gray flange	LED (13 diodes)	0.13
	1070A	Yellow, w/gray flange	LED (13 diodes)	0.13
	1071	Red w/clear lens, w/gray flange	LED (13 diodes)	0.13
	1071A	Yellow w/clear lens, w/gray flange	LED (13 diodes)	0.13
	1075	Red, beehive	LED (13 diodes)	0.07
	1075A	Yellow, beehive	LED (13 diodes)	0.07
	1076	Red, beehive w/clear lens	LED (13 diodes)	0.07
	1076A	Yellow, beehive w/clear lens	LED (13 diodes)	0.07
NEW	1058	Lamp, red	LED (1 diode)	0.06
NEW	1058A	Lamp, yellow	LED (1 diode)	0.06





Marker & Clearance

2" Round, 1 & 10 Diode Pattern

- Polycarbonate lens & housing
- 12 V

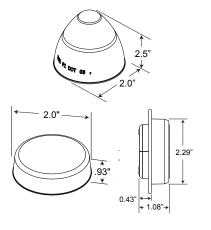
NEW NEW

NEW NEW

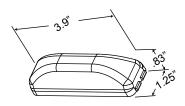
- Standard PL-10 connection
- Recommended accessories include 30700 grommet, 94902 plug

Part	Description	Light Source	Amps
3050	Red	LED (10 diodes)	0.07
3050A	Yellow	LED (10 diodes)	0.07
3051	Red w/clear lens	LED (10 diodes)	0.07
3051A	Yellow w/clear lens	LED (10 diodes)	0.07
3070	Red, w/gray flange	LED (10 diodes)	0.07
3070A	Yellow, w/gray flange	LED (10 diodes)	0.07
3071	Red w/clear lens, w/gray flange	LED (10 diodes)	0.07
3071A	Yellow w/clear lens, w/gray flange	LED (10 diodes)	0.07
3075	Red, beehive	LED (10 diodes)	0.06
3075A	Yellow, beehive	LED (10 diodes)	0.06
3076	Red w/clear lens, beehive	LED (10 diodes)	0.06
3076A	Yellow w/clear lens, beehive	LED (10 diodes)	0.06
3058	Lamp, red	LED (1 diodes)	0.06
3058A	Lamp, yellow	LED (1 diodes)	0.06
3053	Red, integral flange	LED (10 diodes)	0.07
3053A	Yellow, integral flange	LED (10 diodes)	0.07









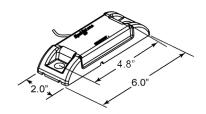
Part	Description	
1960	Red	
1960A	Yellow	
1961	Red w/clear lens	
1961A	Yellow w/clear lens	

- Polycarbonate lens & housing
- Light source LED (4 diodes)
- 12 V
- 0.065 A
- Standard Male Pin connection
- Recommended accessories include 19721 Mount w/hot wires

Marker & Clearance

8 Diode Pattern





Part	Description	
2150	Red	
2150A	Yellow	
2152	Red w/clear, non-reflectorized lens	
2152A	Yellow w/clear, non-reflectorized lens	

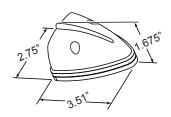
- Acrylic lens & housing
- Light source LED (8 diodes)
- 12 V
- 0.12 A
- Blunt-cut wire

Bus Lamps

Triangular, 13 Diode Pattern

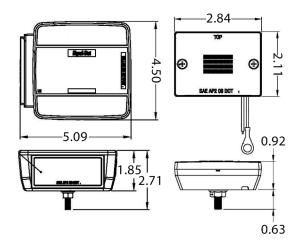


Part	Part Description	
1155	Red	
155A	Yellow	



- Polycarbonate lens & housing
- Light source LED (13 diodes)
- 12 V
- 0.23 A
- Blunt-cut wire / wire w/ring terminal (ground)

2015





- Polycarbonate lens & housing
- Light source LED
 - 14 Diodes, red, S/T/T
 - 1 Diode, red, side marker lamp
 - 2 Diodes, white, license lamp
 - 1 Diode clearance/marker lamp
- 12 V
- 18 gauge, 3 wire
- Roadside lamp includes License Plate Lamp
- Popular on camping, motorcycle, horse and utility trailers
- Kit provides all legal lamps and reflective products for trailer less than 80" wide
- Rugged plastic design prevents corrosion

Part	Description	Amps
5050DK	Trailer kit	Major 0.2 - Minor 0.05
5051DK	Trailer kit, w/marker lights	Major 0.2 - Minor 0.05
5052AD	Marker lamp	0.05
5056D	S/T/T & license lamp, roadside	Major 0.2 - Minor 0.05
5055D	S/T/T, curbside	Major 0.3 - Minor 0.06

Reflective Marking Tape

Signal-Stat Branded

- 3 Year Warranty
- Tough, durable film resists cracking, impact and lifting to look like new, even after extended use
- Silver daytime appearance ensures maximum nighttime performance
- .008 thin with no open cell construction
- Exceeds NHTSA and FHWA specifications with DOT-C2 marking
- 600 candlepower reflective output

Part	Description	
37	2" x 150' roll	



PRODUCT INTERCHANGE

AMERICAN SUPERLITE

AMERICAN SUPERLITE PART#	SIGNAL-STAT RECOMMENDED REPLACEMENT	APPLICATION MATCH
20200A	3050A	Form/Fit/Function
20200AC	3051A	Form/Fit/Function
20200RC	3051	Form/Fit/Function
40200A	4050A	Form/Fit/Function
40200AC	4051A	Form/Fit/Function
40200R	4050	Form/Fit/Function
40200RC	4051	Form/Fit/Function

AMERICAN SUPERLITE PART#	TE RECOMMENDED MATCH REPLACEMENT	
40800W	4060C	Form/Fit/Function
42100R	1050A	Form/Fit/Function
42100R	2660	Form/Fit/Function
62100A	1050	Form/Fit/Function
62100A	2150A	Form/Fit/Function
62100R	2150	Form/Fit/Function
62100R	2660A	Form/Fit/Function

SUPERLITE F		APPLICATION MATCH
62100R	3050	Form/Fit/Function
82200A	6050A	Form/Fit/Function
82200AC	6051A	Form/Fit/Function
82200R	6050	Form/Fit/Function
82200RC	6051	Form/Fit/Function
82800W	6060C	Form/Fit/Function
82800WU	6060C	Form/Fit/Function

GROTE

GROTE PART#	SIGNAL-STAT RECOMMENDED REPLACEMENT	APPLICATION MATCH
45322	1075	Incandescent to LED
45323	1075A	Incandescent to LED
45812	1050	Incandescent to LED
45813	1050A	Incandescent to LED
45822	3050	Incandescent to LED
45823	3050A	Incandescent to LED
45832	1052	Incandescent to LED
45833	1052A	Incandescent to LED
46322	1155	Incandescent to LED
46323	1155A	Incandescent to LED
46412	1560	Incandescent to LED
46413	1560A	Incandescent to LED
46742	1960	Incandescent to LED
46743	1960A	Incandescent to LED
46782	2660	Incandescent to LED
46783	2660A	Incandescent to LED
46792	2660	Incandescent to LED
46793	2660A	Incandescent to LED
47102	3075	Incandescent to LED
47103	3075A	Incandescent to LED
47123	1050A	Form/Fit/Function
47242	3550	Form/Fit/Function
47243	3550A	Form/Fit/Function
55290	2750	Incandescent to LED
55340	2753	Incandescent to LED
55572	4050	Incandescent to LED
55573	4050A	Incandescent to LED
55772	6050	Incandescent to LED
55773	6050A	Incandescent to LED
62051	6060C	Form/Fit/Function
62061	6060C	Form/Fit/Function
62091	4060C	Form/Fit/Function
62101	4060C	Form/Fit/Function
62561	6060C	Form/Fit/Function
62691	4060C	Form/Fit/Function
62701	4060C	Form/Fit/Function
63551	8160	Form/Fit/Function
63591	8160	Fit/Function
63621	8160	Fit/Function
63661	8160	Fit/Function
63801	8150	Form/Fit/Function

GROTE PART#	SIGNAL-STAT RECOMMENDED REPLACEMENT	APPLICATION MATCH
47262	2673	Incandescent to LED
47263	2673A	Incandescent to LED
50630	2750	Incandescent to LED
50642	2751	Incandescent to LED
50652	2751	Incandescent to LED
50662	2751	Incandescent to LED
50920	5061	Incandescent to LED
50927	5061	Incandescent to LED
50992	5061	Incandescent to LED
52153	4050A	Incandescent to LED
52182	6050	Incandescent to LED
52183	6050A	Incandescent to LED
52202	4550	Incandescent to LED
52203	4550A	Incandescent to LED
52602	5060	Incandescent to LED
52772	4050	Incandescent to LED
52922	4050	Incandescent to LED
52923	4050A	Incandescent to LED
52952	4050	Incandescent to LED
52953	4050A	Incandescent to LED
53000	2750	Incandescent to LED
53020	2750	Incandescent to LED
53032	2751	Incandescent to LED
64411	8150	Incandescent to LED
64441	8150	Form/Fit/Function
64931	8150	Incandescent to LED
65370	1050	Form/Fit/Function
65530	5050DK	Incandescent to LED
G1032	5050DK	Form/Fit/Function
G1033	1050A	Form/Fit/Function
G1042	3051	Form/Fit/Function
G1043	3051A	Form/Fit/Function
G1052	1051	Form/Fit/Function
G1053	1051A	Form/Fit/Function
G1082	1075	Form/Fit/Function
G1083	1075A	Form/Fit/Function
G1902	1960	Form/Fit/Function
G1903	1960A	Form/Fit/Function
G2102	2150	Form/Fit/Function
G2103	2150A	Form/Fit/Function
G3002	3050	Form/Fit/Function

GROTE PART#	SIGNAL-STAT RECOMMENDED REPLACEMENT	APPLICATION MATCH
53052	2751	Incandescent to LED
53053	2751A	Incandescent to LED
53063	2150A	Incandescent to LED
53163	2150A	Incandescent to LED
53422	91244R	Incandescent to LED
53962	6050	Form/Fit/Function
53963	6050A	Incandescent to LED
54012	2150	Form/Fit/Function
54132	6050	Form/Fit/Function
54133	6050A	Form/Fit/Function
54142	6050	Form/Fit/Function
54143	6050A	Form/Fit/Function
54162	6050	Form/Fit/Function
54163	6050A	Form/Fit/Function
54172	6050	Form/Fit/Function
54173	6050A	Form/Fit/Function
54332	4050	Form/Fit/Function
54333	4050A	Form/Fit/Function
54342	4050	Form/Fit/Function
54343	4050A	Form/Fit/Function
54362	4050	Form/Fit/Function
54363	4050A	Form/Fit/Function
55280	2750	Incandescent to LED
G3002	3051	Form/Fit/Function
G3003	3050A	Form/Fit/Function
G3003	3051A	Form/Fit/Function
G3092	3075	Form/Fit/Function
G3093	3075A	Form/Fit/Function
G4002	4050	Form/Fit/Function
G4003	4050A	Form/Fit/Function
G4022	4051	Form/Fit/Function
G4023	4051A	Form/Fit/Function
G4602	2660	Form/Fit/Function
G4603	2660A	Form/Fit/Function
G5202	5061	Form/Fit/Function
G5212	5060	Form/Fit/Function
G5300	2750	Form/Fit/Function
G5530	2759	Form/Fit/Function
G5540	2758	Form/Fit/Function
G6012	6051	Form/Fit/Function
G6013	6051A	Form/Fit/Function

JETCO

JETCO PART#	SIGNAL-STAT RECOMMENDED REPLACEMENT	APPLICATION MATCH
123-30306	8160	Incandescent to LED
123-307000	8160	Incandescent to LED
123-63511	8160	Incandescent to LED
126-1011	1050	Incandescent to LED
126-1011A	1050A	Incandescent to LED
126-1018	3075	Incandescent to LED
126-1018A	3075A	Incandescent to LED
126-1019	1075	Incandescent to LED
126-1019A	1075A	Incandescent to LED
126-1211	2660	Incandescent to LED
126-1211A	2660A	Incandescent to LED
126-1500	1560	Incandescent to LED
126-1500A	1560A	Incandescent to LED
126-1900	1960	Incandescent to LED
126-1900A	1960	Incandescent to LED
126-4040	4050	Incandescent to LED
126-4040A	4050A	Incandescent to LED

JETCO PART#	SIGNAL-STAT RECOMMENDED REPLACEMENT	APPLICATION MATCH
126-4041W	4060C	Incandescent to LED
126-4070	6050	Incandescent to LED
126-4070A	6050A	Incandescent to LED
126-4071W	6060C	Incandescent to LED
127-10211	1960	Form/Fit/Function
127-10211A	1960A	Form/Fit/Function
127-15000	1560	Form/Fit/Function
127-15000A	1560A	Form/Fit/Function
127-16002	3050	Form/Fit/Function
127-16002A	3050A	Form/Fit/Function
127-17002	1050	Form/Fit/Function
127-17002A	1050A	Form/Fit/Function
127-40010	4050	Form/Fit/Function
127-43002	4050	Form/Fit/Function
127-44050R	4050	Form/Fit/Function
127-60010	6050	Form/Fit/Function
127-63002	6050	Form/Fit/Function

JETCO PART#	SIGNAL-STAT RECOMMENDED REPLACEMENT	APPLICATION MATCH
127-63002A	6050A	Form/Fit/Function
127-66010A	6050A	Form/Fit/Function
127-66035L	2758	Form/Fit/Function
127-66035R	2759	Form/Fit/Function
127-66050A	6050A	Form/Fit/Function
127-66050R	6050	Form/Fit/Function
127-66070	2750	Form/Fit/Function
128-310505	8150	Incandescent to LED
128-310506	8160	Incandescent to LED
128-310506	8150	Incandescent to LED
128-333114	8150	Incandescent to LED
128-50411	8160	Incandescent to LED
128-504411	8150	Incandescent to LED
128-504589	8150	Incandescent to LED
128-50H4411	8150	Incandescent to LED
128-60H7619	8160	Incandescent to LED
128-60H7635	8150	Incandescent to LED

2015

JETCO

JETCO PART#	SIGNAL-STAT RECOMMENDED REPLACEMENT	APPLICATION MATCH		JETCO PART#	SIGNAL-STAT RECOMMENDED REPLACEMENT	APPLICATION MATCH	JETCO PART#	SIGNAL-STAT RECOMMENDED REPLACEMENT	APPLICATION MATCH
123-30306	8160	Incandescent to LED		126-4041W	4060C	Incandescent to LED	127-63002A	6050A	Form/Fit/Function
123-307000	8160	Incandescent to LED	7	126-4070	6050	Incandescent to LED	127-66010A	6050A	Form/Fit/Function
123-63511	8160	Incandescent to LED	7	126-4070A	6050A	Incandescent to LED	127-66035L	2758	Form/Fit/Function
126-1011	1050	Incandescent to LED	7	126-4071W	6060C	Incandescent to LED	127-66035R	2759	Form/Fit/Function
126-1011A	1050A	Incandescent to LED	7	127-10211	1960	Form/Fit/Function	127-66050A	6050A	Form/Fit/Function
126-1018	3075	Incandescent to LED		127-10211A	1960A	Form/Fit/Function	127-66050R	6050	Form/Fit/Function
126-1018A	3075A	Incandescent to LED		127-15000	1560	Form/Fit/Function	127-66070	2750	Form/Fit/Function
126-1019	1075	Incandescent to LED	7	127-15000A	1560A	Form/Fit/Function	128-310505	8150	Incandescent to LED
126-1019A	1075A	Incandescent to LED	7	127-16002	3050	Form/Fit/Function	128-310506	8160	Incandescent to LED
126-1211	2660	Incandescent to LED	7	127-16002A	3050A	Form/Fit/Function	128-310506	8150	Incandescent to LED
126-1211A	2660A	Incandescent to LED	7	127-17002	1050	Form/Fit/Function	128-333114	8150	Incandescent to LED
126-1500	1560	Incandescent to LED	7	127-17002A	1050A	Form/Fit/Function	128-50411	8160	Incandescent to LED
126-1500A	1560A	Incandescent to LED	7	127-40010	4050	Form/Fit/Function	128-504411	8150	Incandescent to LED
126-1900	1960	Incandescent to LED	7	127-43002	4050	Form/Fit/Function	128-504589	8150	Incandescent to LED
126-1900A	1960	Incandescent to LED	7	127-44050R	4050	Form/Fit/Function	128-50H4411	8150	Incandescent to LED
126-4040	4050	Incandescent to LED		127-60010	6050	Form/Fit/Function	128-60H7619	8160	Incandescent to LED
126-4040A	4050A	Incandescent to LED		127-63002	6050	Form/Fit/Function	128-60H7635	8150	Incandescent to LED

MAXXIMA

MAXXIMA PART#	SIGNAL-STAT RECOMMENDED REPLACEMENT	APPLICATION MATCH	MAXXIMA PART#	SIGNAL-STAT RECOMMENDED REPLACEMENT	APPLICATION MATCH	MAXXIMA PART#	SIGNAL-STAT RECOMMENDED REPLACEMENT	APPLICATION MATCH
M09100R	3050	Form/Fit/Function	M20340Y	3550A	Form/Fit/Function	M42322RCL	4051	Form/Fit/Function
M09100Y	3050A	Form/Fit/Function	M20350R	1960	Form/Fit/Function	M42322Y	4050A	Form/Fit/Function
M09105R	3075	Form/Fit/Function	M20350Y	1960A	Form/Fit/Function	M42322YCL	4051A	Form/Fit/Function
M09105Y	3075A	Form/Fit/Function	M20390R	2150	Form/Fit/Function	M42325	4060C	Form/Fit/Function
M09200R	3050	Form/Fit/Function	M20390Y	2150A	Form/Fit/Function	M42328R/Y	2750	Form/Fit/Function
M09200Y	3050A	Form/Fit/Function	M20395R	2150	Form/Fit/Function	M42328RYCL	2750	Fit/Function
M11201R	1075	Form/Fit/Function	M20395Y	2150A	Form/Fit/Function	M42332R/Y	4060C	Form/Fit/Function
M11201Y	1075A	Form/Fit/Function	M23012R	2660	Form/Fit/Function	M42333R/Y	2759	Form/Fit/Function
M11256R	1052	Form/Fit/Function	M23012Y	2660A	Form/Fit/Function	M42450	2758	Form/Fit/Function
M11256Y	1052A	Form/Fit/Function	M23015R	2674	Form/Fit/Function	M42500R	4050	Form/Fit/Function
M11300R	1050	Form/Fit/Function	M23015Y	2674A	Form/Fit/Function	M42500Y	4050A	Form/Fit/Function
M11300Y	1050A	Form/Fit/Function	M2328R	2751	Form/Fit/Function	M56100R	4050	Form/Fit/Function
M11325R	1050	Form/Fit/Function	M2328Y	2751A	Form/Fit/Function	M63100R	6050	Form/Fit/Function
M11325Y	1050A	Form/Fit/Function	M34100R	3050	Form/Fit/Function	M63100R-01	6050	Form/Fit/Function
M16100R	1050	Form/Fit/Function	M34100Y	3050A	Form/Fit/Function	M63100Y	6050A	Form/Fit/Function
M16100Y	1050A	Form/Fit/Function	M34260R	3050	Form/Fit/Function	M63100Y-01	6050A	Form/Fit/Function
M16280R	1050	Form/Fit/Function	M34260RCL	3051	Form/Fit/Function	M63150	6060C	Form/Fit/Function
M16280Y	1050A	Form/Fit/Function	M34260Y	3050A	Form/Fit/Function	M63322R	6050	Form/Fit/Function
M16800R	1075	Form/Fit/Function	M34260YCL	3051A	Form/Fit/Function	M63322RCL	6051	Form/Fit/Function
M16800Y	1075A	Form/Fit/Function	M34600R	3075	Form/Fit/Function	M63322Y	6050A	Form/Fit/Function
M20320R	1560	Form/Fit/Function	M34600Y	3075A	Form/Fit/Function	M63322YCL	6051A	Form/Fit/Function
M20320Y	1560A	Form/Fit/Function	M42100R	4050	Form/Fit/Function	M63420R	6050	Form/Fit/Function
M20330R	2670	Form/Fit/Function	M42100R-01	4050	Form/Fit/Function	M63420R	6050-3	Form/Fit/Function
M20330Y	2670A	Form/Fit/Function	M42100R-02	4050	Form/Fit/Function	M63420Y	6050A	Form/Fit/Function
M20330R	2150	Form/Fit/Function	M42100Y	4050A	Form/Fit/Function	M63450R	6050	Form/Fit/Function
M20330Y	2150A	Form/Fit/Function	M42320R	4050	Form/Fit/Function	M63450Y	6050A	Form/Fit/Function
M20340R	3550	Form/Fit/Function	M42322R	4050	Form/Fit/Function			

PETERSON

PETERSON PART#	SIGNAL-STAT RECOMMENDED REPLACEMENT	APPLICATION MATCH	PETERSON PART#	SIGNAL-STAT RECOMMENDED REPLACEMENT	APPLICATION MATCH
320	2753	Fit/Function	850A	4550A	Incandescent to LED
321	2756	Fit/Function	M120A	1155A	Form/Fit/Function
324	2752	Fit/Function	M120R	1155	Form/Fit/Function
325	2752	Fit/Function	M139A	2660A	Form/Fit/Function
335	2750	Form/Fit/Function	M139R	2660	Form/Fit/Function
337	2750	Form/Fit/Function	M153A	1560A	Incandescent to LED
408	8150	Incandescent to LED	M153R	1560	Incandescent to LED
415	6060C	Form/Fit/Function	M160A	3550A	Form/Fit/Function
502	8160	Incandescent to LED	M160R	3550	Form/Fit/Function
503	8160	Incandescent to LED	M161A	1560A	Incandescent to LED
504	8160	Incandescent to LED	M161R	1560	Incandescent to LED
506	8160	Incandescent to LED	M162A	1050A	Incandescent to LED
507	8150	Incandescent to LED	M162R	1050	Incandescent to LED
508	8150	Incandescent to LED	M164A	3050A	Incandescent to LED
509	8160	Incandescent to LED	M164R	3050	Incandescent to LED
513	8160	Incandescent to LED	M166A	3075A	Incandescent to LED
540	5050DK	Incandescent to LED	M166R	3075	Incandescent to LED
907	8160	Form/Fit/Function	M173A	1052A	Incandescent to LED
910	8160	Form/Fit/Function	M173R	1052	Incandescent to LED
1217A-1	4050A	Incandescent to LED	M188A	2150A	Incandescent to LED
143A	1052A	Form/Fit/Function	M188R	2150	Incandescent to LED
143R	1052	Form/Fit/Function	M313-2R	2751	Fit/Function
313R	2751	Form/Fit/Function	M416	6060C	Form/Fit/Function
334-2	2751	Fit/Function	M417R	4050	Incandescent to LED
337-2	2750	Form/Fit/Function	M417R-2	4050	Incandescent to LED
417C-P	4060C	Incandescent to LED	M417R-3	4050	Incandescent to LED
417R-5	4050	Incandescent to LED	M417TA	4050A	Incandescent to LED
421R	6050	Form/Fit/Function	M417TA-2	4050A	Incandescent to LED
426A	4050A	Form/Fit/Function	M420R	4050	Incandescent to LED
426r	4050	Form/Fit/Function	M420R-2	4050	Incandescent to LED
450R	4050	Form/Fit/Function	M420R-3	4050	Incandescent to LED

PETERSON PART#	SIGNAL-STAT RECOMMENDED REPLACEMENT	APPLICATION MATCH
M420R-5	4050	Incandescent to LED
M421A	6050A	Form/Fit/Function
M450A	4550A	Form/Fit/Function
V339-2	2751	Fit/Function
V410-2	2751	Fit/Function

UNIBOND

PART# I	SIGNAL-STAT RECOMMENDED REPLACEMENT	APPLICATION MATCH	UNIBOND PART#	SIGNAL-STAT RECOMMENDED REPLACEMENT	APPLICATION MATCH	UNIBOND PART#	SIGNAL-STAT RECOMMENDED REPLACEMENT	APPLICATION MATCH
AG3501	8160	Incandescent to LED	LED1225-3R	1560	Form/Fit/Function	ML2030A-CB	2675A	Incandescent to LE
AG4601	8160	Incandescent to LED	LED1225-6A	1560A	Form/Fit/Function	ML2030R-CB	2675	Incandescent to LE
AGB4411	8150	Incandescent to LED	LED1225-6R	1560	Form/Fit/Function	ML2040A	2660A	Incandescent to LE
AGB7601H	8150	Incandescent to LED	LED2000-4A	3050A	Form/Fit/Function	ML2040R	2660	Incandescent to LE
AGC4411	8150	Incandescent to LED	LED2000-4R	3050	Form/Fit/Function	ML7250A	1075A	Incandescent to LE
AGC5535	8150	Incandescent to LED	LED2000-9A	3050A	Form/Fit/Function	ML7250R	1075	Incandescent to LE
AGC7610H	8150	Incandescent to LED	LED2000-9R	3050	Form/Fit/Function	SE1040A	1960A	Incandescent to LE
AX4411	8150	Incandescent to LED	LED2040A	2660A	Form/Fit/Function	SE1040R	1960	Incandescent to LE
AX5535	8150	Incandescent to LED	LED2040R	2660	Form/Fit/Function	SE1225A	1560A	Incandescent to LE
AX7610	8150	Incandescent to LED	LED2237A	6050A	Form/Fit/Function	SE1225R	1560	Incandescent to LE
AXH4411	8150	Incandescent to LED	LED2238-13R	6050	Form/Fit/Function	SE2000A	2050A	Incandescent to LE
AXH7610H	8150	Incandescent to LED	LED2238-27A	6050A	Form/Fit/Function	SE2000R	3050	Incandescent to LE
CL3500A	1155A	Incandescent to LED	LED2238-63A	6050A	Form/Fit/Function	SE2238A	6050A	Incandescent to LE
CL3500R	1155	Incandescent to LED	LED2238-63R	6050	Form/Fit/Function	SE2238R	6050	Incandescent to LE
CL3501A	1155A	Incandescent to LED	LED2500-12A	1050A	Form/Fit/Function	SE2238W	6060C	Incandescent to LE
CL3501R	1155	Incandescent to LED	LED2500-12R	1050	Form/Fit/Function	SE2500A	1050A	Incandescent to LE
FM4202RA	2750	Incandescent to LED	LED2500-4A	1050A	Form/Fit/Function	SE2500R	1050	Incandescent to LE
FM5203RA	2753	Incandescent to LED	LED2500-4R	1050	Form/Fit/Function	SE4000A	4050A	Incandescent to LE
FM5403RA	2753	Incandescent to LED	LED4000-19C	4060C	Form/Fit/Function	SE4000R	4050	Incandescent to LE
LBL1225R	1560	Form/Fit/Function	LED4000-56A	4050A	Form/Fit/Function	SE4000W	4060C	Incandescent to LE
LBL2000R	3050	Form/Fit/Function	LED4000-56R	4050	Form/Fit/Function	SE4060A	4550A	Incandescent to LE
ED1040-12A	1960A	Form/Fit/Function	LED4000-61A	4050A	Form/Fit/Function	SE4060R	4550	Incandescent to LE
LED1040-12R	1960	Form/Fit/Function	LED4000-61R	4050	Form/Fit/Function	SR2500A	1052A	Incandescent to LE
_ED1040-6A	1960A	Form/Fit/Function	LED4000A	4050A	Form/Fit/Function	SR2500R	1052	Incandescent to LE
LED1040-6R	1960	Form/Fit/Function	LEDAX4411	8150	Form/Fit/Function	TL6400	5060	Incandescent to LE
ED1225-3A	1560A	Form/Fit/Function	LW5040	8160	Form/Fit/Function			

VSM

VSM PART#	SIGNAL-STAT RECOMMENDED REPLACEMENT	APPLICATION MATCH	VSM PART#	SIGNAL-STAT RECOMMENDED REPLACEMENT	APPLICATION MATCH	VSM PART#	SIGNAL-STAT RECOMMENDED REPLACEMENT	APPLICATION MATCH
VSM1010	1050	Form/Fit/Function	VSM1500	1560	Incandescent to LED	VSM4064A	4050A	Incandescent to LED
VSM1010A	1050A	Form/Fit/Function	VSM1500A	1560A	Incandescent to LED	VSM4464	4050	Incandescent to LED
VSM1015X	1050	Form/Fit/Function	VSM1505X	1560	Form/Fit/Function	VSM44644	4050	Incandescent to LED
VSM1015AX	1050A	Form/Fit/Function	VSM1505AX	1560A	Form/Fit/Function	VSM44644A	4050A	Incandescent to LED
VSM1011	1051	Incandescent to LED	VSM1900	1960	Incandescent to LED	VSM4464A	4050A	Incandescent to LED
VSM1011A	1051A	Incandescent to LED	VSM1900a	1960A	Incandescent to LED	VSM4464AC	4051A	Incandescent to LED
VSM1030	3050	Form/Fit/Function	VSM1905X	1960	Form/Fit/Function	VSM4464RC	4051	Incandescent to LED
VSM1030A	3050a	Form/Fit/Function	VSM1905AX	1960A	Form/Fit/Function	VSM4564	4550	Incandescent to LED
VSM1035X	3050	Form/Fit/Function	VSM2105	2150	Form/Fit/Function	VSM4564A	4550A	Incandescent to LED
VSM1035AX	3050A	Form/Fit/Function	VSM2105A	2150A	Form/Fit/Function	VSM4801	2753	Incandescent to LED
VSM1040	3075	Incandescent to LED	VSM2101	2150	Incandescent to LED	VSM6064	6050	Incandescent to LED
VSM1040A	3075a	Incandescent to LED	VSM2101a	2150A	Incandescent to LED	VSM6064A	6050A	Incandescent to LED
VSM1045	3075	Form/Fit/Function	VSM2311	2150	Incandescent to LED	VSM6464	6050	Form/Fit/Function
VSM1045A	3075A	Form/Fit/Function	VSM2311A	2150A	Incandescent to LED	VSM64644	6050	Form/Fit/Function
VSM1050	1075	Incandescent to LED	VSM2702	2751	Incandescent to LED	VSM64644A	6050A	Form/Fit/Function
VSM1050A	1075A	Incandescent to LED	VSM2702A	2751A	Incandescent to LED	VSM6464A	6050A	Form/Fit/Function
VSM1055	1075	Form/Fit/Function	VSM2803	2750	Incandescent to LED	VSM6464AC	6051A	Form/Fit/Function
VSM1055A	1075A	Form/Fit/Function	VSM3812	2750	Incandescent to LED	VSM6464RC	6051	Form/Fit/Function
VSM1203	2660	Incandescent to LED	VSM3074	2751	Incandescent to LED	VSM725021	8150	Incandescent to LED
VSM1203A	2660A	Incandescent to LED	VSM3704A	2751A	Incandescent to LED	VSM726500	8150	Incandescent to LED
VSM1255X	2660	Form/Fit/Function	VSM3812	2750	Incandescent to LED		<u> </u>	
VSM1255AX	2660A	Form/Fit/Function	VSM4064	4050	Incandescent to LED			

HELLA

PART#		APPLICATION MATCH	
1539	8150	Form/Fit/Function	
1547	8150	Form/Fit/Function	
1551	8160	Form/Fit/Function	
1553	8160	Form/Fit/Function	

JW SPEAKER

JWS PART#			APPLICATION MATCH	
	1539	8150	Form/Fit/Function	
	1547	8150	Form/Fit/Function	
	1551	8160	Form/Fit/Function	
	1553	8160	Form/Fit/Function	

SIRIUS

PART#		APPLICATION MATCH
700	8150	Fit/Function
701	8150	Fit/Function
704	8150	Fit/Function
705	8150	Fit/Function
735	8150	Fit/Function
736	8150	Fit/Function
806	8160	Fit/Function
830	8160	Form/Fit/Function
832	8160	Form/Fit/Function
833	8160	Form/Fit/Function



WARRANTY

Truck-Lite extends a **Limited 2-Year Warranty** to the original purchaser that the Signal-Stat Sealed LED lamp is free from defects in workmanship and/or materials only. Truck-Lite will replace any Sealed LED Lamp to the original consumer/purchaser, if the lamp fails due to defects in workmanship and/or materials only.

The LED Limited 2-Year Warranty does not apply to applications such as buses, construction equipment and off road vehicles. (These applications are examples only and are not inclusive of all excluded applications) Many chemicals and/or cleaners are incompatible with Signal-Stat sealed LED products. The LED Limited 2-Year Warranty does not apply to damage, including but not limited to, damage resulting from the use of incompatible chemicals or cleaners, improper installation, modification of lights, or when lights are used with non-Truck-Lite approved wiring accessories. Failure to meet these conditions will void this LED 2-Year Warranty.

This LED Limited 2-Year Warranty is not transferable and applies to the original installation of the Signal-Stat Sealed LED lamp for as long as the original consumer/purchaser owns the vehicle.





CORPORATE HEADQUARTERS

Address: 310 East Elmwood Avenue

Falconer, NY 14733

Web Site: www.truck-lite.com
E-mail: corporate@truck-lite.com

Phone: 800/888-7095 or 716/665-6214

Fax: 716/665-6403

CUSTOMER SERVICE

E-mail: customerservice@truck-lite.com Phone: 800/562-5012 or 716/661-1162 Fax: 800/685-6412 or 716/665-4825

TECHNICAL SUPPORT

E-mail: tltech@truck-lite.com Phone: 888/562-5012

Part No. L140 • 01/2015 © 2015 All rights reserved. Truck-Lite Co., LLC